STZ 265 ZERO BIAS SCHOTTKY DETECTORS

Page 1 of 2

TECHNICAL FEATURE

FEATURES

- Broadband, 0.01 to 26.5 GHz
- Flat Frequency Response
- Low VSWR < 2.0:1 to 26.5 GHz
- Excellent Sensitivity, 500 mV, mW
- Usable to 40 GHz



The STZ 265 low barrier Schottky diode detectors are designed for use in laboratory measurements, microwave instrumentation and broadband EW systems. They can be used with common oscilloscopes since they do not require DC bias current.

Their ease of use and broadband performance make our Zero Biased Schottky Diode Detectors very useful measurement accessories.

PERFORMANCE @ 25°C

	Тур.	Min.	Max.	
Frequency Range	0.0	0.01 - 26.5 GHz		
Flatness (dB) ¹				
0.01 - 18.0 GHz 18.0 – 26.5 GHz	±0.3		±0.5 ±0.75	
VSWR ¹				
0.01 - 18.0 GHz 18.0 – 26.5 GHz	1.4:1		1.5:1 2.0:1	
Low Level Sensitivity				
(mV/mW)	500	400		

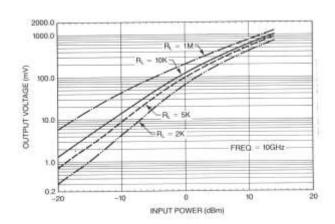
Outline Drawing - B1

Notes:

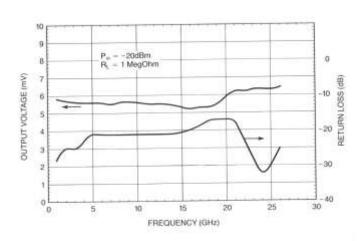
- Measured with $P_{in} = -20$ dBm, $R_L = 1$ Meg Ohm. 1.
- Output Polarity: STZ265 Negative; STZ265P Positive



TYPICAL TRANSFER CURVE



OUTPUT VOLTAGE & RETURN LOSS VS. FREQUENCY

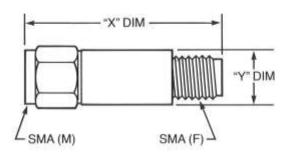




STZ 265 ZERO BIAS SCHOTTKY DETECTORS

OUTLINE DRAWING

Case Style "B"



DASH NO.	DIM "X"—INCHES/MILLIMETER			DIM "Y"—INCHES/MILLIMETER				
	MINIMUM		MAXIMUM		MINIMUM		MAXIMUM	
	IN	MM	IN	MM	IN	MM	IN	MM
B1	1.01	25.65	1.05	26.67	.310	7.87	.335	8.51
B2	1.14	28.96	1.18	29.97	.310	7.87	.335	8.51
B3	1.29	32.77	1.33	33.78	.310	7.87	.335	8.51

