# **PEG-3E SERIES – PHASE SHIFTERS**

Bandwidth

RF

10% of fo

### **TECHNICAL FEATURE**

#### FEATURES

- Units to 500 MHz
- Continuous 0° to 180° Adjustment
- Voltage Controlled
- Low Insertion Loss

Model

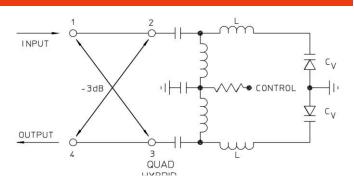
Number

PEG-3E-\*\*\*B

**General Notes:** 

passed through the hybrid.

package.



## **GENERAL SPECIFICATIONS**

<b>RF</b> Characteristics	
Phase Shift Range:	180° min. @ fo
Insertion Loss:	1.75 dB max.
Impedance:	50 $\Omega$ nom.
VSWR:	1.6:1 max.
Input Power:	0 dBm max.*
Control Characteristics	
Control Voltage:	0.5 to +15 V typ.
	0.5 to +30 V max.
Modulation Rate:	1% of fo max.
General Characteristics	
Phase Stability:	0.1°/ °C
Weight, nominal:	0.32 oz. (9 g)
Operating Temp:	– 20° to +85°C
*Unit may be operated at +10 dBm in reduced	

3. These Phase Shifters are designed for high reliability and can be supplied screened to meet military and space applications.

PRINCIPAL SPECIFICATIONS

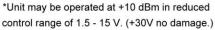
Center

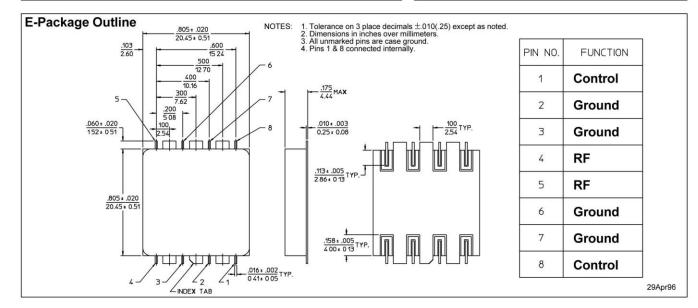
Frequency, fo, MHz

25 - 500 For complete Model Number replace \*\*\* with desired Center Frequency, fo in MHz.

1. The PEG-3E series of voltage controlled phase shifters uses a lumped element design for high performance in a space saving surface mount

2. Phase control is achieved by the application of a 0 - 15 Volt control signal which can be modulated at rates up to 1% of the RF center frequency. This signal varies the capacitance of two varactor diodes that form part of a tuned LC circuit connected across the output ports of a 90° quadrature hybrid. The change in the reactance causes a shift in the phase of an RF signal





#### **Crane Aerospace & Electronics**

Microwave Solutions - Merrimac Industries 41 Fairfield Place, West Caldwell, NJ 07006

+ 1.973.575.1300 ext. 1309 • mw@crane-eg.com www.craneae.com/mw



PEG3E.doc. This revision supersedes all previous releases. All technical information is believed to be accurate, but no responsibility is assumed for errors. We reserve the right to make changes in products or specifications without notice. Copyright © 2013 Crane Electronics, Inc. All rights reserved.